



Product name

EMICIZUMAB-Like Labelled standard

Catalog

number

HEH95561

Product description

Labelled Emicizumab-like is a recombinant, stable isotope labelled monoclonal IgG4-Lambda antibody containing proteotypic peptide Emicizumab's originator sequence. Emicizumab-like is designed for use as an internal standard for quantitative analysis of Emicizumab in plasma samples. Emicizumab targets Factor IXa and Factor X used to treat hemophilia A.

Proteotypic peptide sequences

Light Chain

QLAWYQQKPGQAPELLIYQASR

Product features and protocols

Key features

1	Р

>95% urity

as determined by SDS-PAGE

2

Labelling

 $Arg^{-13}C_{6}$, $^{15}N_{4} | Lys^{-13}C_{6}$, $^{15}N_{2}$

Isotopic incorporation

as determined by LC-MS/MS

analysis of digested SIL-mAb

Other features

Expression System	Mammalian cells
Protein content	Quantitation is carried out by UV Absorbance at 280 nm
Formulation	5 mM Histidine-HCl pH 6.0 60 mM Trehalose 0.01% Polysorbate 20

Product preparation

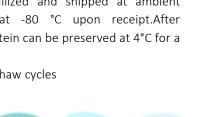
We recommend the following steps:

- 1. Briefly centrifuge the tube before opening
- 2. Reconstitute by adding the appropriate volume of ultrapure water for a final concentration of 200 μg/ml (e.g. 50 µl for 10 µg or 250 µl for 50 µg)
- 3. Vortex gently to insure complete dissolution
- 4. Wait 15 minutes at room temperature before proceeding further
- 5. Vortex gently again and centrifuge briefly

Product storage

The product is lyophilized and shipped at ambient temperature. Store at -80 °C upon receipt.After reconstitution, the protein can be preserved at 4°C for a few weeks.

Avoid multiple freeze-thaw cycles

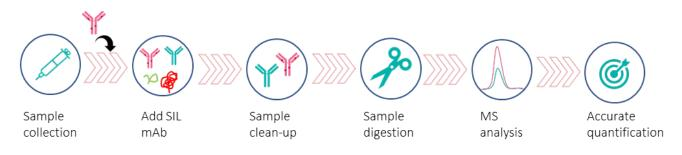




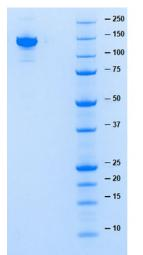
How to use our product



SIL mAbs are used as an internal standards by addition at the start of a sample preparation workflow. Both Labelled and target therapeutic mAbs will be processed throughout the entire analytical procedure controlling for variability caused by pre-analytical treatments or incomplete enzymatic digestion (1).



Supporting information



SDS-PAGE gel analysis of EMICIZUMAB-Like protein in non-reducing/ non heated conditions (NR/NH) Stained with Coomassie blue

References

1. D. Lebert, G.Picard, et al. Absolute and multiplex quantification of antibodies in serum using PSAQTM standards and LC-MS/MS, Bioanalysis. 2015, 7, 1237-51.



The product is intended for research use only. Not for diagnostic or therapeutic use.

Legal

This product is licensed under U.S. Patent No. 7,396,688 and foreign counterparts from E. I. du Pont de Nemours and Company. The purchase of this product conveys to the buyer the nontransferable right to use the purchased amount of the product for research and development only. Information about licenses for other uses is available from: E. I. du Pont de Nemours and Company; Attn: Associate Director, Commercial Development; DuPont Experimental Station E268; 200 Powdermill Rd.; Wilmington, DE 19803; 1-877-881-9787 (voice), 1-302-695-1437 (fax), licensing@dupont.com.